

1051 Newtown Pike

Lexington, Fayette County, Kentucky, 40511

For More Information:

Chad Voelkert, Vice President

+1 859.422.4408 • cvoelkert@naiisaac.com







For Lease

Newtown Business Center

Executive **Summary**



Property Details

 Available SF
 +/-2,748 SF

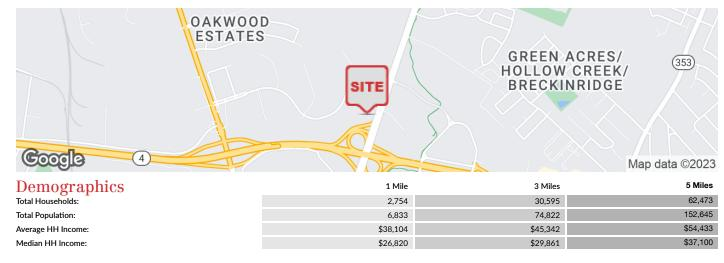
 Lease Rate
 \$9.95 - \$14.00 PSF

 Lot Size
 +/-9.88 AC

 Building Size
 +/-86,700 SF

 Zoning
 Zoned B-1 & I-1

Location Map





771 Corporate Drive, Suite 500 Lexington, KY 40503 859 224 2000 tel

naiisaac.com

Newtown Business Center

Property **Description**

PROPERTY OVERVIEW

NAI Isaac is pleased to present Newtown Business Center, a +/-86,700 SF four-building, mixed-use development offering office/retail/flex and warehouse facilities on +/-9.88 AC. Newtown Business Center is located at the intersection of Newtown Pike and New Circle Road with easy access to downtown Lexington, Interstates 75/64 and Blue Grass Airport.

LOCATION OVERVIEW

Newtown Business Center is situated on +/-9.88 acres at the northern corner of Newtown Pike & New Circle Road, Newtown Business Center is only minutes from Lexington's other thriving business areas. Newtown Business Center also has convenient access to downtown Lexington, upscale residential communities, retail services, financial institutions, hotel accommodations & other amenities. Newtown Business Center's has good visibility and easy access to downtown Lexington, Interstates 75/64 and Blue Grass Airport. Lexington is located within 500 miles of 75% of the nations population.

Lease Rate: \$14.00 - 17.00 SF/Yr (NNN)

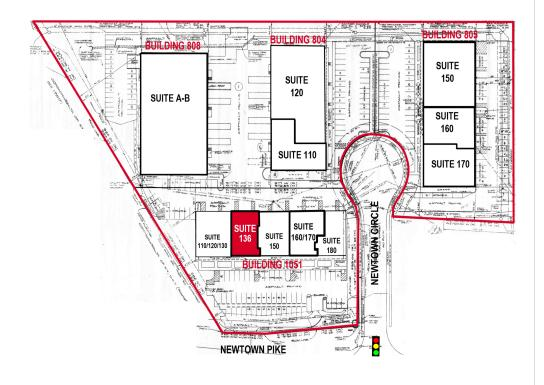




naiisaac.com

Newtown Business Center


Available **Spaces**

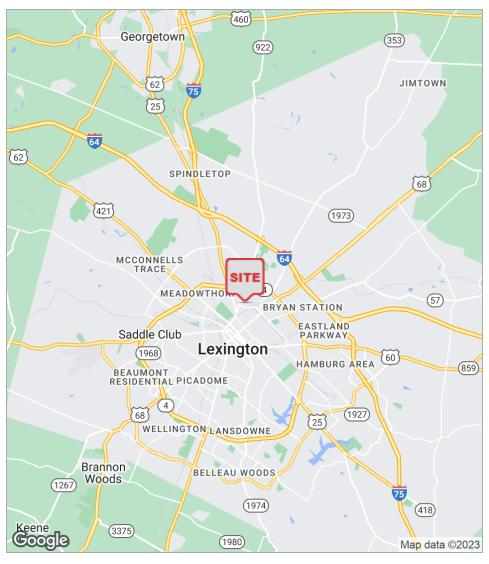


SUITE	SIZE	LEASE RATE	AVAILABILITY
Bldg 1051, Suite 136	2,748 SF	\$14.00 psf	VACANT
Suite 110-130	6,554 SF	\$16.00 psf	VACANT
Suite 180	2,850 SF	\$17.00 psf	VACANT

For Lease Newtown **Business Center**

Location Maps







naiisaac.com

Aerial Map



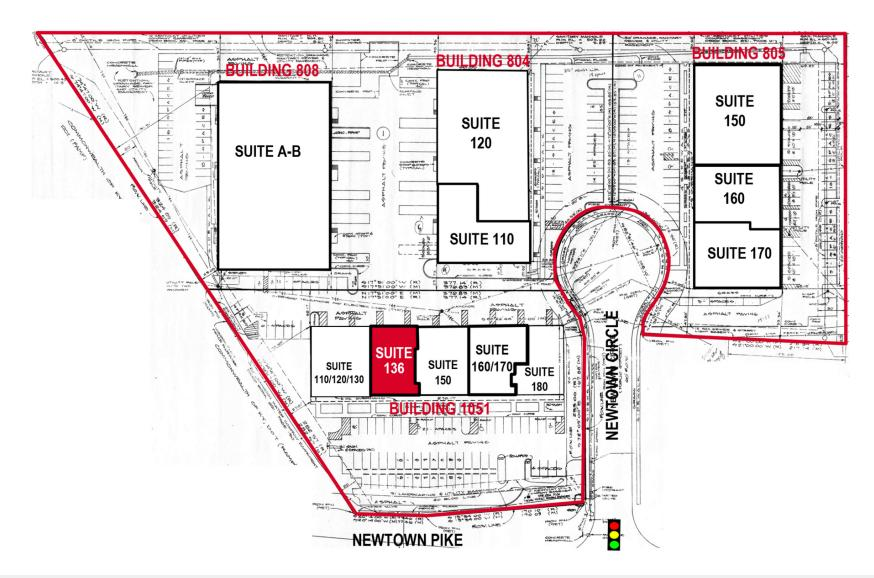


Aerial Map





Site **Plan**

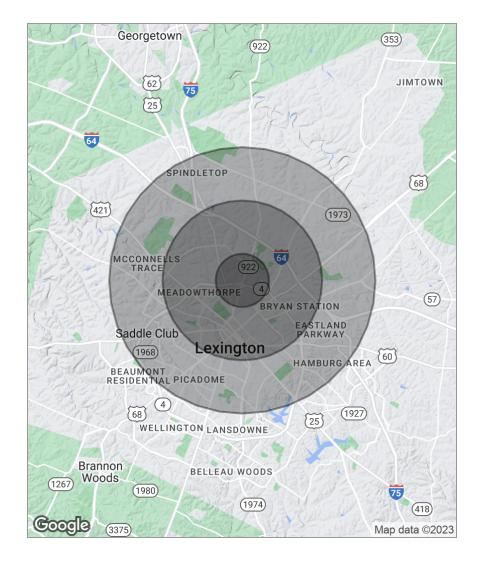




Newtown Business Center

Demographics Map

Demographic Profile	1 Mile	3 Miles	5 Miles
TOTAL HOUSEHOLDS	2,754	30,595	62,473
TOTAL POPULATION	6,833	74,822	152,645
AVERAGE HH INCOME	\$38,104	\$45,342	\$54,433
MEDIAN HH INCOME	\$26.820	\$29,861	\$37,100





SPECIAL LISTING CONDITIONS IMPOSED BY OUR PRINCIPALS NO WARRANTIES OR REPRESENTATIONS ARE MADE AS TO THE CONDITION OF THE PROPERTY OR ANY HAZARDS CONTAINED THEREIN ARE ANY TO BE IMPLIED.